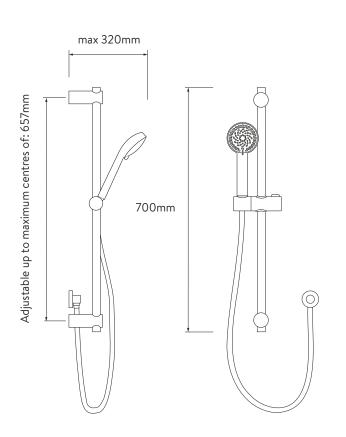
# AQUALISA QUARTZ TOUCH™ DUAL OUTLET CONCEALED



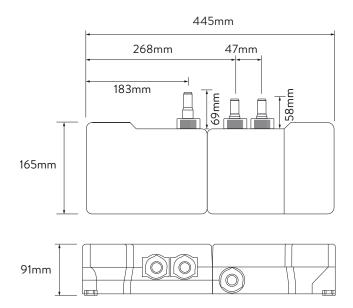
WITH ADJUSTABLE HEAD AND FIXED CEILING DRENCHER - GRAVITY PUMPED

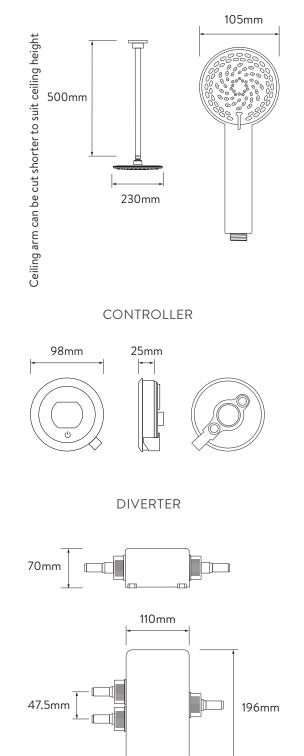
.....

### DIMENSIONAL DRAWINGS



AQUALISA SMARTVALVE





The company reserves the right to alter, change or modify the product or product specifications without prior warning. Please refer to the installation guides for technical information.

## AQUALISA QUARTZ TOUCH™ DUAL OUTLET CONCEALED



### WITH ADJUSTABLE HEAD AND FIXED CEILING DRENCHER - GRAVITY PUMPED

#### TECHNICAL SPECIFICATIONS

| Minimum pressure requirements                                | Aqualisa SmartValve <sup>™</sup> must be sited no higer than the base level of the cold water system (Gravity Pumped)           |
|--|---|
| Maximum pressure requirements                                | 1 bar (Gravity)   |
| Aqualisa SmartValve <sup>™</sup> inlet fitting connections   | 15mm push fit fittings, valve inlet centres 48mm, inlet supply positions - hot right, cold left                                 |
| Aqualisa SmartValve <sup>™</sup> outlet fitting connection   | 15mm push fit   |
| Permissible Aqualisa SmartValve <sup>™</sup> siting location | Loft, airing cupboard, under bath   |
| Supply temperature   | Cold inlet temperature 1°C (minimum)<br>Cold inlet temperature 15°C (maximum)<br>Hot inlet temperature 65°C (maximum)           |
| Water system   | Gravity   |
| Features   | Proximity sensor (to wake controller up)  |
|  | Large rotary temperature ring   |
|  | Digital display system  |
|  | Unique lever control  |
|  | User definable shower profiles / experiences (available via the Aqualisa app)   |
|  | Warm and ready indicator  |
|  | Optical on off switch   |
|  | Magnetically damped lever   |
|  | 105mm, 4 spray patterns (adjustable head) including eco-spray option  |
|  | On installation, you can select the shower outlet you want to start first every time  |
|  | Digital diverter technology   |
|  | Wi-Fi & App compatible – control your product with your smart phone and smart home device e.g. Alexa, Google                    |
|  | App functions include start/stop, set your flow and temperature, shower timer, user dashboard, usage tracker and help & support |
|  | Aqualisa SmartValve™  |
|  | Optional wireless rechargeable remote control   |
| Guarantee period   | 5-year guarantee - shower unit  |
|  | 2-year guarantee - shower head and kit  |
| Approvals  | CE Marking  |
|  | BEAB  |

The company reserves the right to alter, change or modify the product or product specifications without prior warning. Please refer to the installation guides for technical information.